

SPECIFICATIONS

Mechanical

Contact Retention Force: 0.91g min.

Electrical

Current Rating: 3.0A per pin min.

Dielectric Withstanding Voltage: 500V AC **Insulation Resistance:** 1000MW min

Physical

Housing: PBT, Glass Filled, UL94V-0

Contact: Copper Alloy

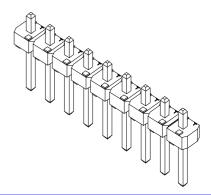
Plating: See "ORDERING INFORMATION"

Solder Pad: Copper Alloy

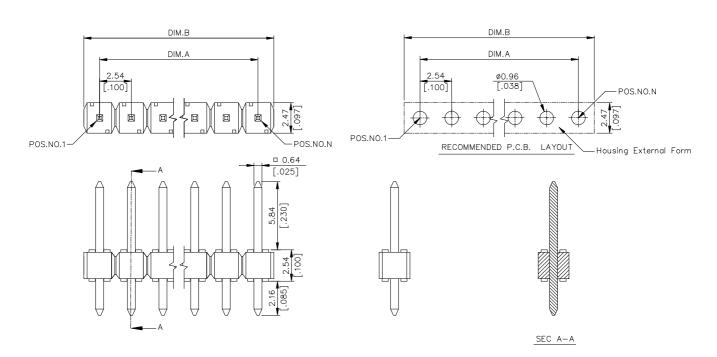
Operating Temperature: -40 to +85

BreakaWay Header

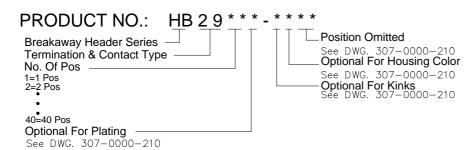
HB29 Series T/H Type 2.54mm [.100"] Pitch



DRAWING



ORDERING INFORMATION





ORDERING INFORMATION

HB2920*-***	20	45.72 [1.900]	50.55 [1.990]
HB2919*-***	19	45.72 [1.800]	48.01 [1.890]
HB2918*-***	18	43.18 [1.700]	45.47 [1.790]
HB2917*-***	17	40.64 [1.600]	42.93 [1.690]
HB2916*-***	16	38.10 [1.500]	40.39 [1.590]
HB2915*-***	15	35.46 [1.400]	37.85 [1.490]
HB2914*-***	14	33.02 [1.300]	35.31 [1.390]
HB2913*-***	13	30.48 [1.200]	32.77 [1.290]
HB2912*-***	12	27.94 [1.100]	30.23 [1.190]
HB2911*-***	11	25.40 [1.000]	27.69 [1.090]
HB2910*-***	10	22.86 [.900]	25.15 [.990]
HB2909*-***	9	20.32 [.800]	22.61 [.890]
HB2908*-***	8	17.78 [.700]	20.07 [.790]
HB2907*-***	7	15.24 [.600]	17.53 [.690]
HB2906*-***	6	12.70 [.500]	14.99 [.590]
HB2905*-***	5	10.16 [.400]	12.45 [.490]
HB2904*-***	4	7.62 [.300]	9.91 [.390]
HB2903*-***	3	5.08 [.200]	7.37 [.290]
HB2902*-***	2	2.54 [.100]	4.83 [.190]
HB2901*-***	1	0.00	2.29
P/N	POS.	DIM. A	DIM. B

HB2940*-***	40	99.06 [3.900]	101.35 [3.990]
HB2939*-***	39	96.52 [3.800]	98.81 [3.890]
HB2938*-***	38	93.98 [3.700]	96.27 [3.790]
HB2937*-***	37	91.44 [3.600]	93.73 [3.690]
HB2936*-***	36	88.90 [3.500]	91.19 [3.590]
HB2935*-***	35	86.36 [3.400]	88.65 [3.490]
HB2934*-***	34	83.82 [3.300]	86.11 [3.390]
HB2933*-***	33	81.28 [3.200]	83.57 [3.290]
HB2932*-***	32	78.74 [3.100]	81.03 [3.190]
HB2931*-***	31	76.20 [3.000]	25.15 [3.090]
HB2930*-***	30	73.66 [2.900]	37.85 [2.990]
HB2929*-***	29	71.12 [2.800]	35.31 [2.890]
HB2928*-***	28	68.58 [2.700]	32.77 [2.790]
HB2927*-***	27	66.04 [2.600]	30.23 [2.690]
HB2926*-***	26	63.50 [2.500]	27.69 [2.590]
HB2925*-***	25	58.42 [2.400]	63.25 [2.490]
HB2924*-***	24	55.88 [2.300]	60.71 [2.390]
HB2923*-***	23	53.34 [2.200]	58.17 [2.290]
HB2922*-***	22	50.80 [2.100]	55.63 [2.190]
HB2921*-***	21	48.26 [2.000]	53.09 [2.090]
P/N	POS.	DIM. A	DIM. B



307-0000-210

CODE DESCRIPTION	
KO ALL PINS WITH KINK.	
K3 SAME AS REMARK A	
B8 5th & 12th & 14th & 25th PINS OMITTED.	
B9 2nd & 4th & 7th PINS OMITTED.	
D1 2nd & FINAL 2nd PINS OMITTED.	
D2 20th POSITION OMITTED.	
D3 4th & 21st POSITION OMITTED.	
D4 8th POSITION OMITTED. D5 3rd POSITION OMITTED.	
D6 2nd 4th 6th & 10th POSITION OMITTED	
D7 4th, 8th, 12th, 16th, 20th, & 24th POSITION OMIT	TED.
D8 3rd,4th,6th,9th,13th & 15th POSITION OMITTED. D9 3rd & 4th POSITION OMITTED.	
D3 Sid & Full FOSITION OWNTIED.	
PO 4th POSITION OMITTED. P1 6th POSITION OMITTED	
P3 2nd POSITION OMITTED.	
P4 5th POSITION OMITTED. P5 10th POSITION OMITTED.	
P6 2nd, 6th, 9th & 11th POSITION OMITTED.	
P7 3rd, 5th, 8th POSITION OMITTED.	
P8 7th POSITION OMITTED. P9 9th POSITION OMITTED.	
F9 9th Position Omitted.	
TO 2nd, 9th, 11th, 14th, 17th, 20th, 21st & 23rd POSI.	OMITTED.
T1 1st & END PINS WITH KINK, 2nd POSTION OMITTED. T2 ALL PINS WITH KINK, 3rd & 4th POSITION OMITTED.	
T3 ALL PINS WITH KINK, 5th & 6th POSITION OMITTED.	
T4 2nd, 9th, 11th, 14th, 17th, 20th & 22nd POSITION	OMITTED.
T5 3rd, 4th, 13rd & 14th POSITION OMITTED. T6 2nd,3rd,5th,9th,11th,14th,17th,20th & 22nd POSITION	OMITTED
T7 3rd,4th,6th,9th,13th,15th & 16th POSITION OMITTED	·
T8 2nd & 3rd POSITION OMITTED. T9 3rd,5th,9th,13th & 15th POSITION OMITTED.	
T9 3rd,5th,9th,13th & 15th POSITION OMITTED.	
UO 4th, 8th & 12th POSITION OMITTED.	
U1 3rd & 5th POSITION OMITTED U2 3rd, 5th & 9th POSITION OMITTED	
U3 3rd,4th,6th,9th & 15th POSITION OMITTED.	
U4 3rd,7th,9th,11th,14th,16th,20th & 22nd POSITION O	MITTED.
U5 3rd,5th,9th,13th & 16th POSITION OMITTED. U6 2nd,9th,11th,17th,20th,22nd & 24th POSITION OMIT	TED.
<u>U7</u> 5th,7th,12th,14th,17th,19th,21st & 25th POSITION C	MITTED.
U8 2nd,5th,8th & 10th POSITION OMITTED.	
LO 3rd,5th,9th,13th & 15th POSITION OMITTED.	
L1 5th,9th & 12th POSITION OMITTED. L2 2nd,9th,10th,11th,12th,15th & 17 POS. OMITTED.	
L3 2nd,5th & 17th POSITION OMITTED.	
L4 5th.7th.11th.13th.16th.20th & 24th POS. OMITTED.	
L5 4th,9th,16th & 19th POS. OMITTED. L6 4th & 9th POSITION OMITTED.	
L8 5th,7th & 15th POSITION OMITTED.	
L9 12th POSITION OMITTED.	

Remark:

Optional For Plating

0=100u" Tin/Lead over All

1=Gold Flash over All

7=15u" Gold on Contact Area
C=3u" Gold on Contact Area
G=Gold Flash on Contact Area
E=100u" min. Tin with Lead Free
"RoHS COMPLAINCE"
F=Gold Flash with Lead Free
"RoHS COMPLAINCE"
V=15u" Gold with Lead Free
"RoHS COMPLAINCE"
U=Gold flash on Contact Area
with Lead Free "RoHS COMPLAINEC"
Optional for Kinks.

K = The 1st, 2nd, N &

terminals are kinked.

① Optional for housing Color.

None: Standard product

(color black)

W: color Ivory

N-1, 4 Pieces of